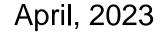
Community Profile: Township of Ramara



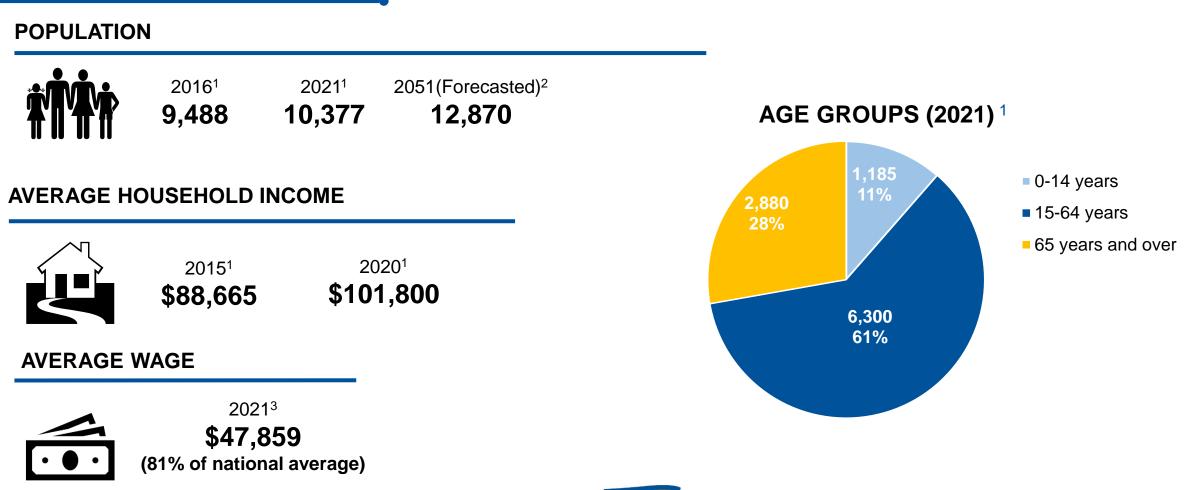


ECONOMY OVERVIEW





Population, Age, Average Income and Wage

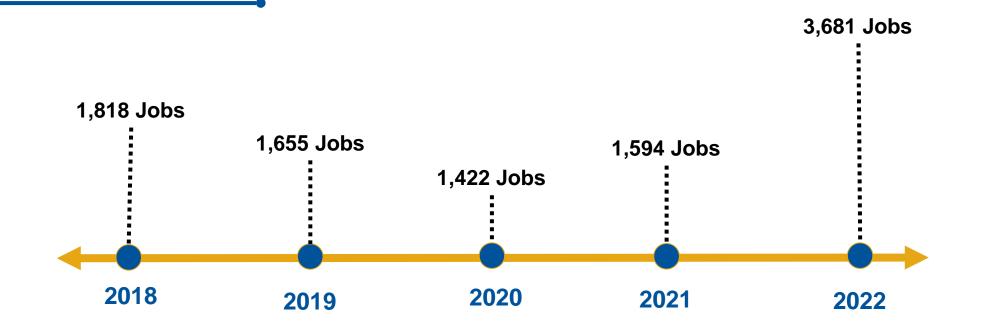




Sources: 1) 2016, 2021Census

2) Growth Forecasts and Land Needs Assessment, Prepared by Hemson for the County of Simcoe, March 31, 2022 3) EMSI Analyst, Dataset 2022 3, Industry Overview, Demographic Overview

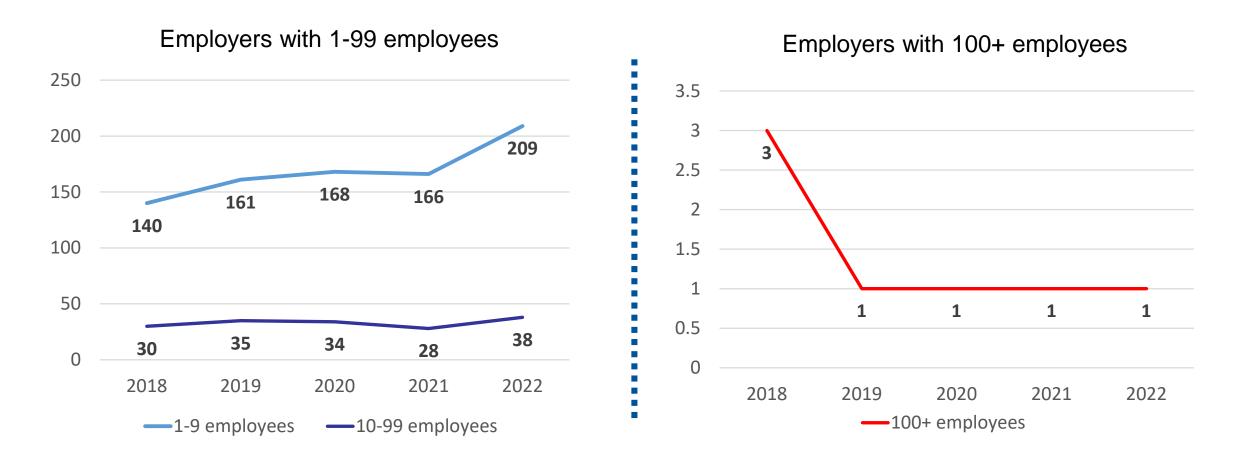
Local Job Trends



159% from 2020-2022

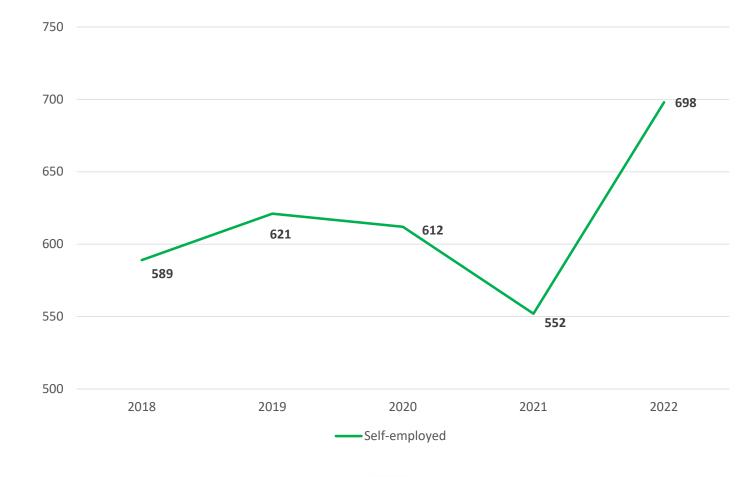


Number of Employers 2018-2022





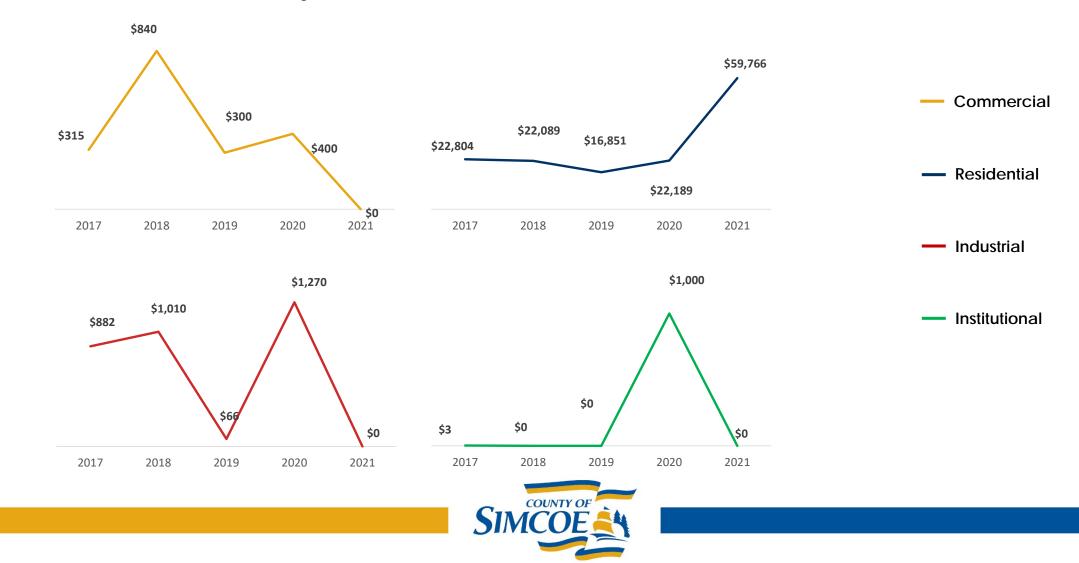
Number of Self-Employed Businesses 2018-2022





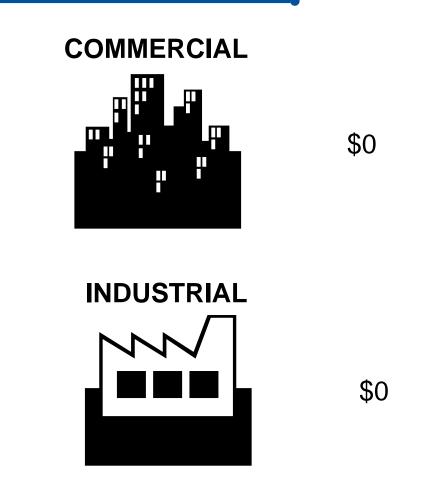
Source: Statistics Canada, Canadian Business Counts, by Location and Size, December 2018-2022 Please note fluctuations in these figures can come from methodological changes.

2017 – 2021 Building Permits Value (\$000)



Source: Community Data: Building Permits (Pulled from Statistics Canada, 2017-2021 Building Permits), Building Permit Data from Municipality

2021 Building Permits Value



RESIDENTIAL



\$59.8 million 135 new units

INSTITUTIONAL




\$0



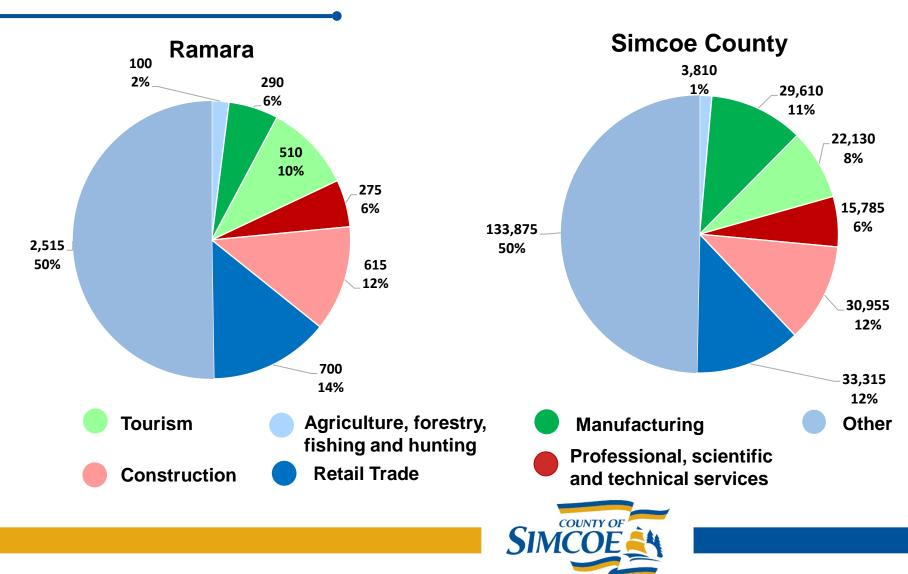
Source: Building Permit Data from Municipality

INDUSTRIES





Sectors of Interest by Job Numbers



Other: Mining, quarrying, and oil and gas extraction; Utilities; Wholesale trade; Transportation and warehousing; Information and cultural industries; Finance and insurance; Real estate and rental and leasing; Management of companies and enterprises; Administrative and support, waste management and remediation services; Educational services; Other services (except public administration); and Public administration.

\bigcirc

Industry Growth – Sectors of Interest

Description	2018 Jobs	2023 Jobs	2018 - 2023 Change	2018 - 2023 % Change
Agriculture, forestry, fishing and hunting	34	24	-9	-27%
Manufacturing	67	84	17	25%
Professional, scientific and technical services	25	39	13	52%
Tourism	702	608	-95	-13%



Note, Tourism includes arts, entertainment and recreation; and accommodation and food service industries Source: EMSI Analyst Dataset 2022.3 Industry Table

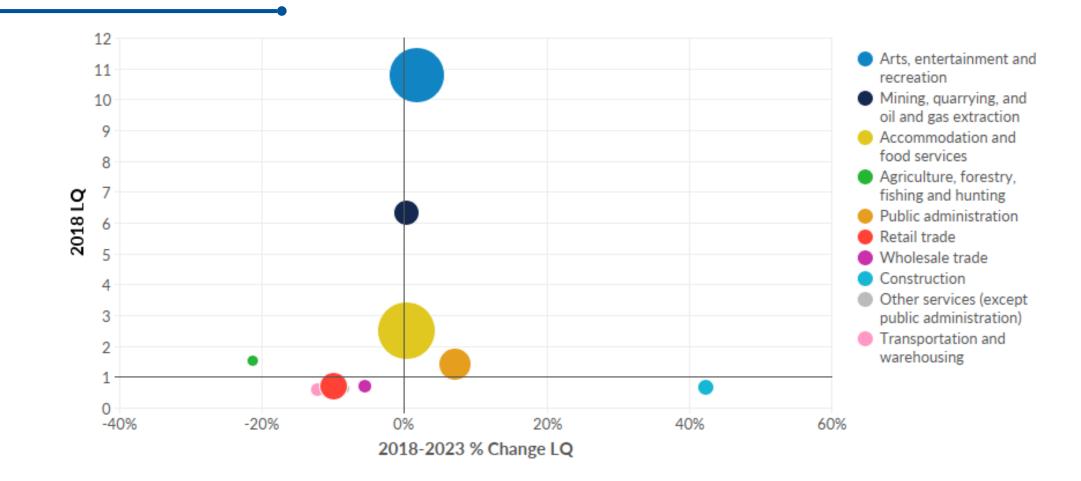
Average Wages – Sectors of Interest (2018-2023)

Description	Ramara	Average Wage Simcoe County	Average Wage Ontario	
Agriculture, forestry, fishing and hunting	\$30,493	\$31,079	\$31,711	
Manufacturing	\$64,541	\$61,065	\$65,498	
Professional, scientific and technical services	\$65,525	\$63,232	\$85,918	
Tourism	\$29,417	\$26,226	\$30,677	



Note, Tourism includes arts, entertainment and recreation; and accommodation and food service industries Source: EMSI Analyst Dataset 2022.3 Industry Table

Location Quotient 2018-2023



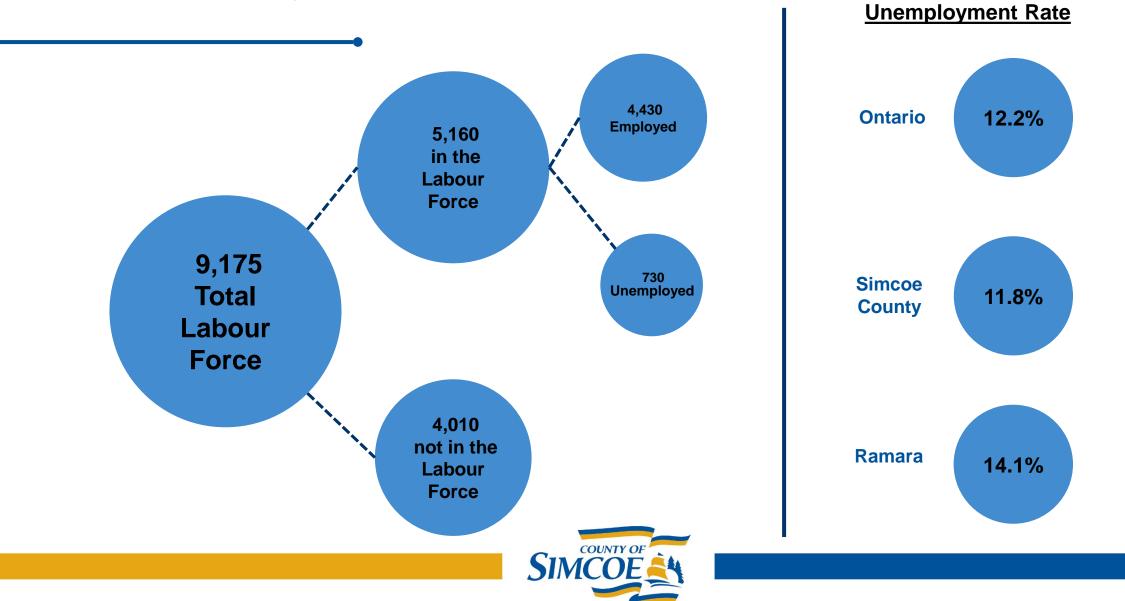


LABOUR FORCE

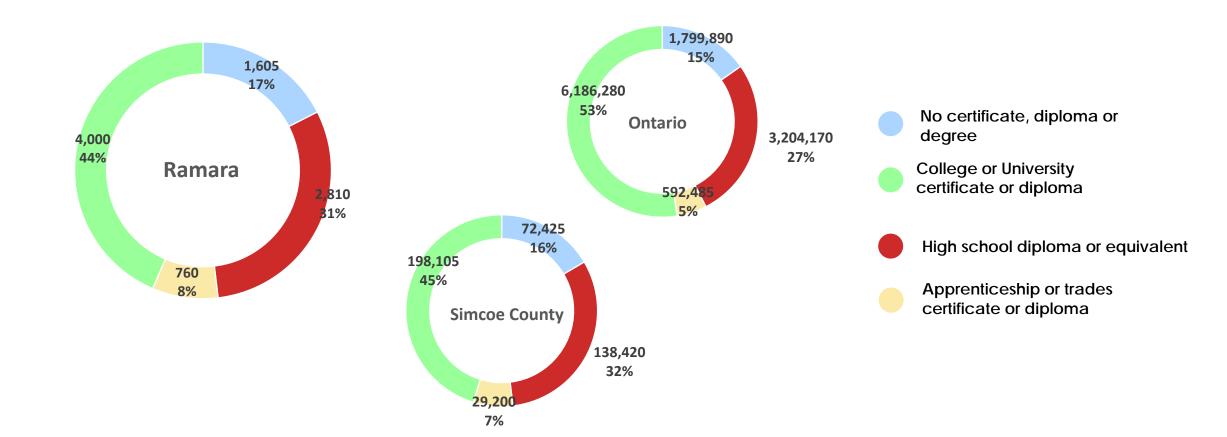




Labour Force Overview



Education Level





Population & Labour Force within 30km, 2021

Total Population	79,633		
Household population 15 years or over for labour force	67,509		
In the labour force	40,363		
Employed	36,492		
Unemployed	3,871		
Not in the labour force	27,146		

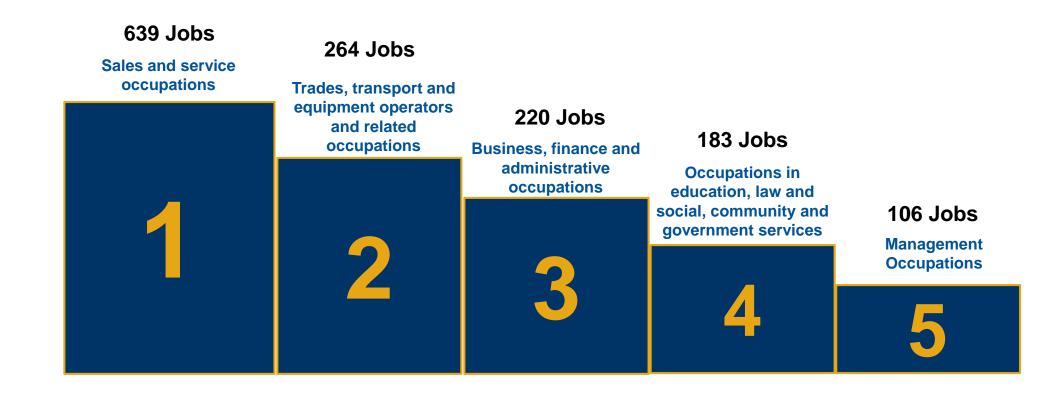
Central Ramara– 30km radius





Source: Environics Analytics - Data Vintage 2021, Demo Stats Trends 2023 – 2021 Estimates

Largest Occupations in 2023





Occupation Growth

Occupation		2023 Jobs	Change in Jobs (2016- 2023)	% Change
Sales and service occupations	727	639	-88	-12%
Trades, transport and equipment operators and related occupations	243	264	21	9%
Business, finance and administration occupations	257	220	-37	-14%
Occupations in education, law and social, community and government services	197	183	-13	-7%
Management occupations	112	106	-6	-6%
Natural resources, agriculture and related production occupations	88	105	17	19%
Natural and applied sciences and related occupations	108	92	-15	-14%
Occupations in manufacturing and utilities	62	50	-12	-19%
Health occupations	49	47	-2	-3%
Occupations in art, culture, recreation and sport	55	43	-12	-22%
Unclassified	35	39	4	10%





455 Residents of Ramara work within their own community

2,220 Residents of Ramara leave their own community each day for work

1,840 work in non-County communities380 work in other communities in the County

340 non-County residents commute into the Township of Ramara each day for work

Data Limitation: These figures do not include persons who do not have a usual place of work. As a result, persons who work from home, outside of Canada or that have no fixed workplace address are not included.



Thank You

Tiffany Boening Economic Development Officer County of Simcoe Tiffany.Boening@simcoe.ca 705-726-9300 ext. 1537

